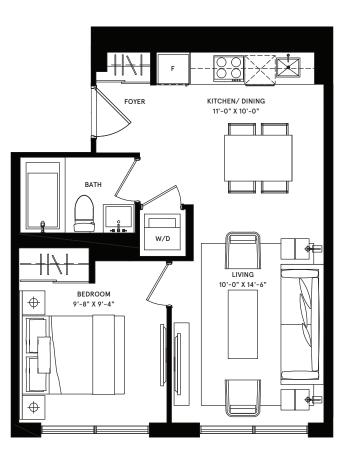


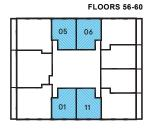
#### osaka

**1 BEDROOM** total: 515 sq.ft.

interior: 515 sq.ft.



4 NORTH FLOOR TYPE B





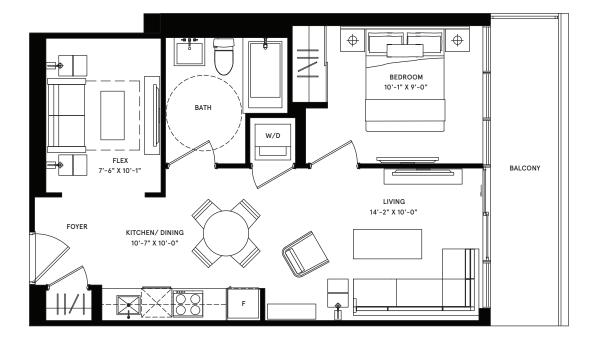
Building Excellence



#### sorrento

1 BEDROOM + FLEX total: 700 sq.ft.

interior: 602 sq.ft.
exterior: 98 sq.ft.



NORTH FLOOR TYPE B FLOORS 55-60





Building Excellence



#### seville

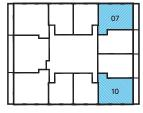
2 BEDROOM total: 776 sq.ft.

interior: 670 sq.ft. exterior: 106 sq.ft.



4 NORTH

FLOOR TYPE B FLOORS 56-60





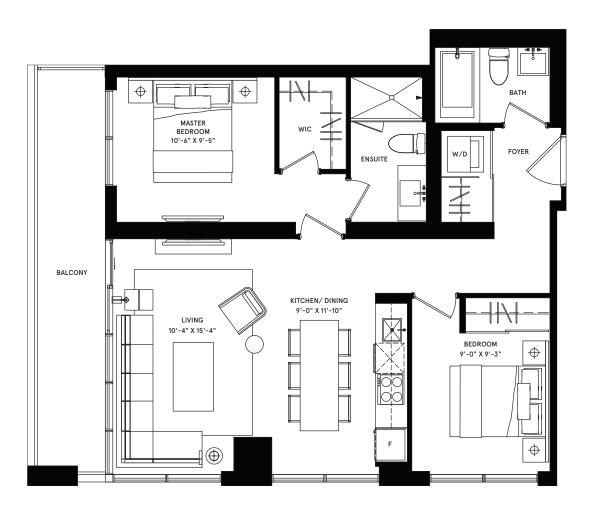
Building Excellence



### bali

2 BEDROOM total: 950 sq.ft.

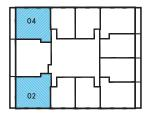
interior: 820 sq.ft. exterior: 130 sq.ft.



4

NORTH

FLOOR TYPE B FLOORS 56-60





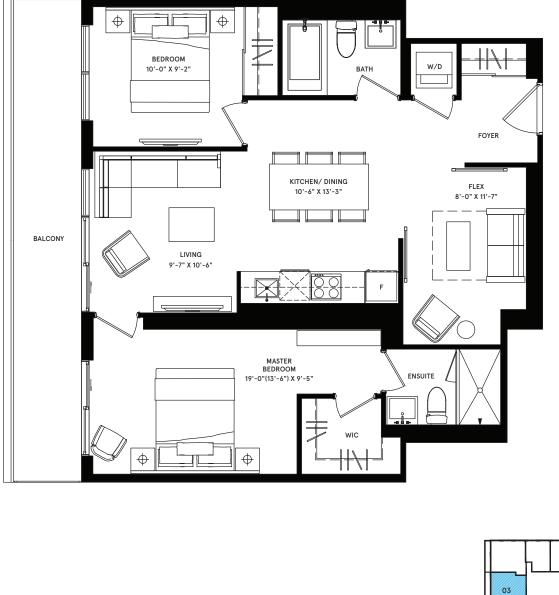
Building Excellence



#### boston

2 BEDROOM + FLEX total: 1,040 sq.ft.

interior: 885 sq.ft. exterior: 155 sq.ft.



CAMROST FELCORP. Building Excellence

Dimensions, specifications, layouts (including but not limited to tile patterns), window sizes, mullions, fixture representation, appliance and fixture locations, and materials are approximate only, may vary, and are subject to changes without notice as provided in the Agreement of Purchase and Sale. Plans may be reversed. Wall thickness will vary with floor levels reducing room dimensions accordingly. Actual usable floor space may vary from the stated floor area. Measurements of rooms set forth on any floor plan are generally taken at the greatest points of each given room and centre line of windows (as if the room were perfectly rectangular). Furniture is not included. Furniture shown on terrace spaces should be secured for safety. Prices are subject to change without notice. E. &. O E. Plans are not to scale. For more information on the method used for calculating floor area of any unit, reference should be made to Builder Bulletin NO. 22 published by Tarion.

4

NORTH

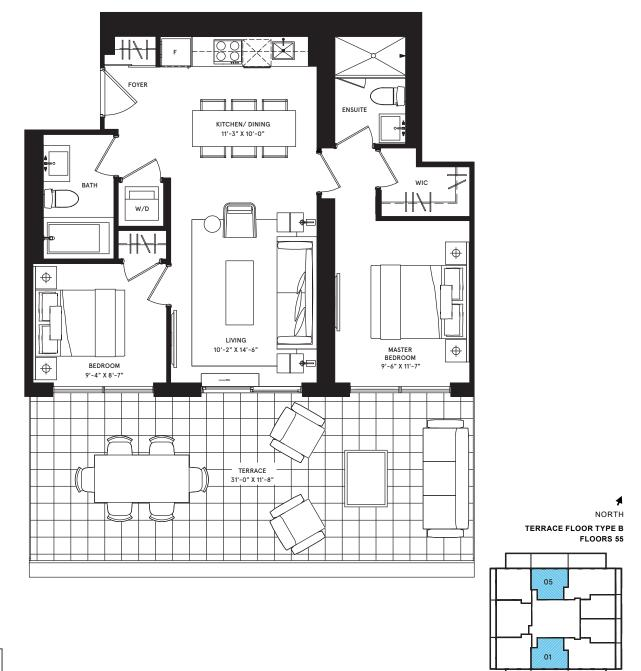
FLOOR TYPE B FLOORS 55-60



## brussels - sky terrace

2 BEDROOM total: 1,149 sq.ft.

interior: 749 sq.ft. exterior: 400 sq.ft.





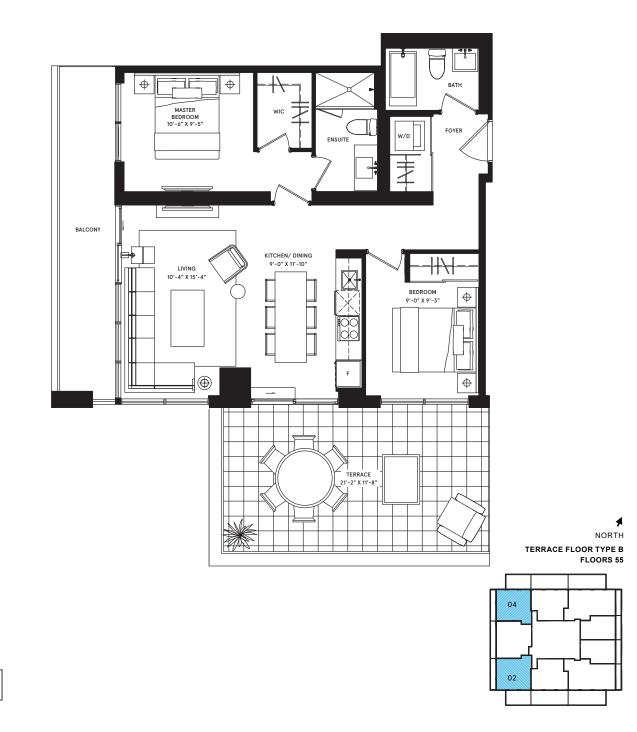
Building Excellence



## bali - sky terrace

2 BEDROOM total: 1,235 sq.ft.

interior: 820 sq.ft.
exterior: 415 sq.ft.





Building Excellence



# copenhagen-sky terrace

2 BEDROOM total: 1,505 sq.ft.

interior: 980 sq.ft. exterior: 525 sq.ft.

4





Building Excellence