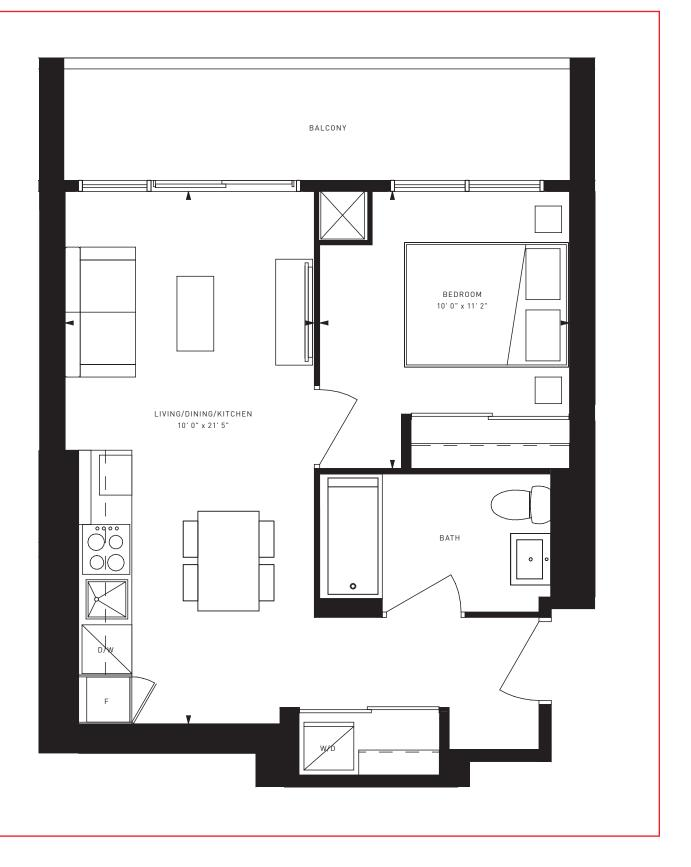
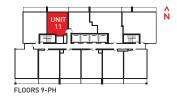
TR^NSIT CITY

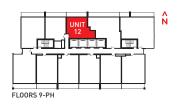


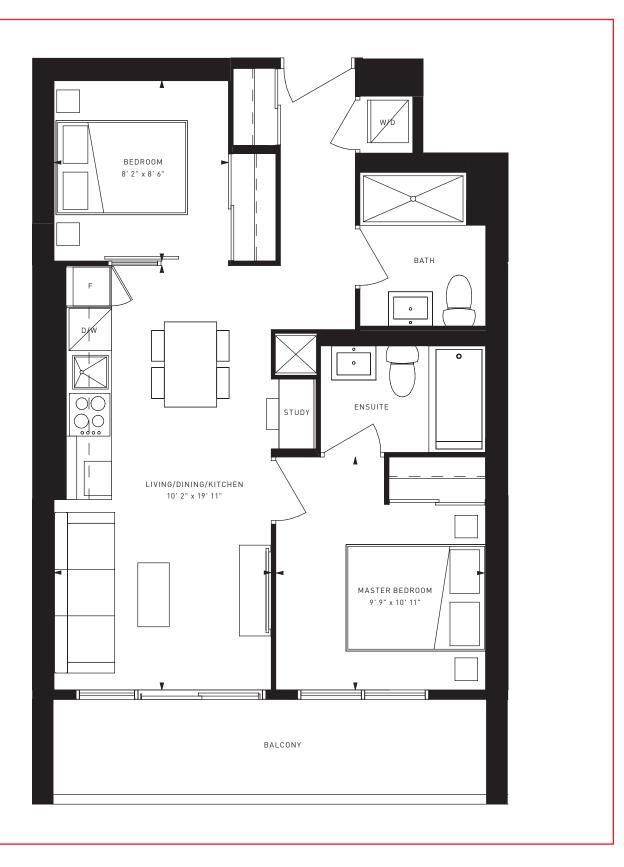
TC608
1 BED
INTERIOR: 503 S.F.
EXTERIOR: 105 S.F.



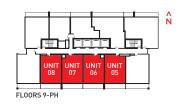


TC658 1 BED + DEN INTERIOR: 553 S.F. EXTERIOR: 105 S.F.



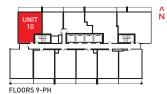


TC**743**2 BED + STUDY
INTERIOR: 638 S.F.
EXTERIOR: 105 S.F.



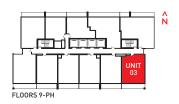


TC818 2 BED INTERIOR: 699 S.F. EXTERIOR: 119 S.F.



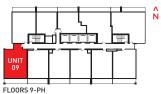


TC816 2 BED + STUDY INTERIOR: 699 S.F. EXTERIOR: 117 S.F.





TC**895**2 BED + DEN INTERIOR: 778 S.F. EXTERIOR: 117 S.F.



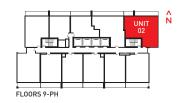


TC979 2 BED + DEN INTERIOR: 820 S.F. EXTERIOR: 159 S.F.





TC1120 3 BED INTERIOR: 950 S.F. EXTERIOR: 170 S.F.



Balconies are exclusive use common elements, and the location and size may be subject to change without notice, including but not restricted to changes or variations between suites in exterior architectural conditions (dividers, metal paneling, shear walls, etc).